Education and Solidarity Network



# International Barometer on Education Personnel's Health and Well-being Report | The Gambia | 2021



# **Authors**

Nathalie Billaudeau, statistician at the MGEN Public Health Foundation, Louise Magnard, Education and Solidarity Network project manager, Gaëlle Rimaud, Education and Solidarity Network project assistant, Marie-Noël Vercambre-Jacquot, epidemiologist researcher at the MGEN Public Health Foundation.

### About the Education and Solidarity Network

Education and Solidarity Network

The Education and Solidarity Network is an international association, created in <sup>ity</sup> 2009 by MGEN, Education International and the International Association of Mutual Benefit Societies (AIM). The objective of the Education and Solidarity

Network is to build bridges between education and health actors in order to work for the health, well-being and social protection of educational communities around the world. The Education and Solidarity Network brings together 45 member organisations on five continents: health mutuals, education unions, and other organisations from the Social and Solidarity Economy and civil society. For more information: www.educationsolidarite.org

#### About the MGEN Public Health Foundation

fondation d'entreprise The MGEN Public Health Foundation aims to identify ways of promoting the health of populations. It has a multidisciplinary team, which carries out scientific studies and research by organising its work around six research themes: innovation in health, health

economics, health and work, cognitive and functional ageing, prevention and health promotion policies, and health and the environment. For more information: <u>www.fondationmgen.fr</u>

# Table of contents

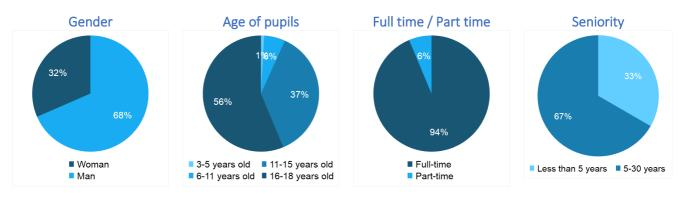
Introduction 1
I. Sociological and professional profile of teachers who participated in the survey
II. Teacher's working conditions and environment3
II.1. Organizational and motivational factors3
II.2. School climate and social relationship at work6
II.3. Violence and security at work7
II.4. Physical environment9
II.5. Work/life interface
III. Teachers health and wellness
III.1. Indicators in the work context12
III.2. Overall indicators
IV. COVID-19 pandemic experienced by teachers
V. Needs identified by education personnel
V.1. Training needs19
V.2. Support for teachers20
V.3. Health related information20
V.4. Social protection22
Appendix24

### Introduction

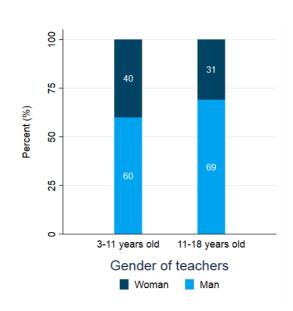
- Survey dissemination date: May-June 2021.
- Dissemination channel: internet questionnaire relayed by Gambia Teachers' Union (GTU).
- Teacher respondents: 222 teachers.
- Raw data (no weighting).

# I. Sociological and professional profile of teachers who

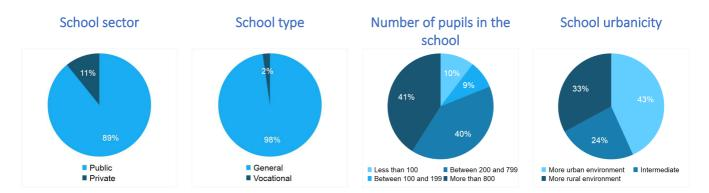
# participated in the survey



#### Age of pupils



Source: International Health/Well-Being Barometer of Education Personnel, RES/FESP-MGEN, 2021. Teacher field: The Gambia.



### II. Teacher's working conditions and environment

### II.1. Organizational and motivational factors

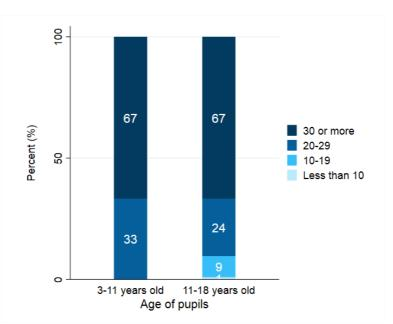
Number of actual hours worked per week

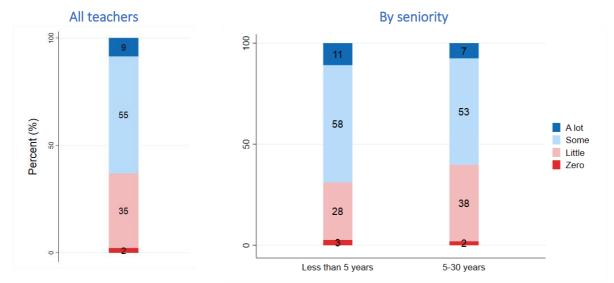
	Mean* (in hours)	Standard deviation (in hours)	
Age of pupils			
3-11 years old	38	16	
11-18 years old	33	16	
Total	33	16	

\*Calculated among full-time teachers

Source: International Health/Well-Being Barometer of Education Personnel, RES/FESP-MGEN, 2021. Teacher field: The Gambia.

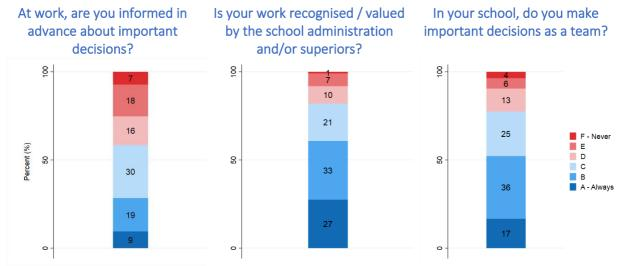
### Average number of pupils in classes taught

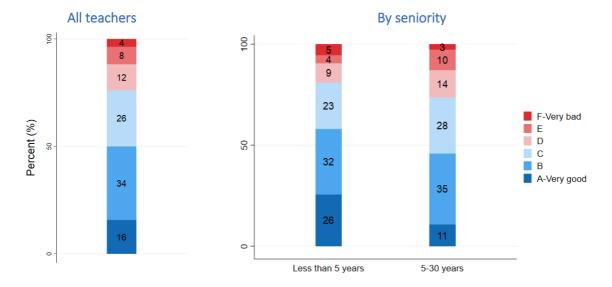




#### How much autonomy do you have in your work?

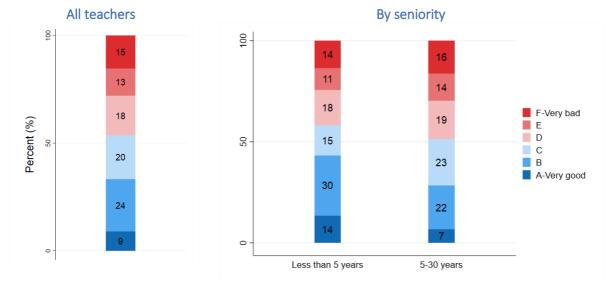
Source: International Health/Well-Being Barometer of Education Personnel, RES/FESP-MGEN, 2021. Teacher field: The Gambia.



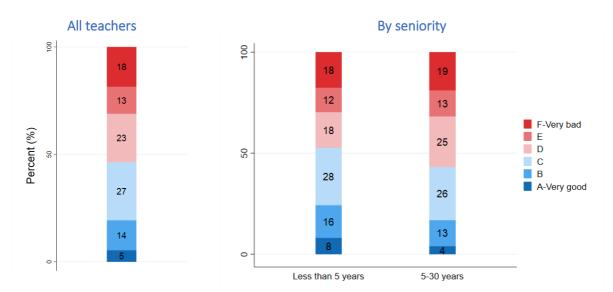


#### Evaluation of the possibilities of training

Source: International Health/Well-Being Barometer of Education Personnel, RES/FESP-MGEN, 2021. Teacher field: The Gambia.



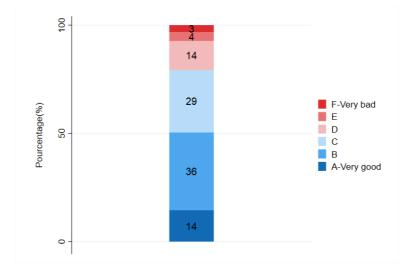
#### Evaluation of the possibilities of promotion



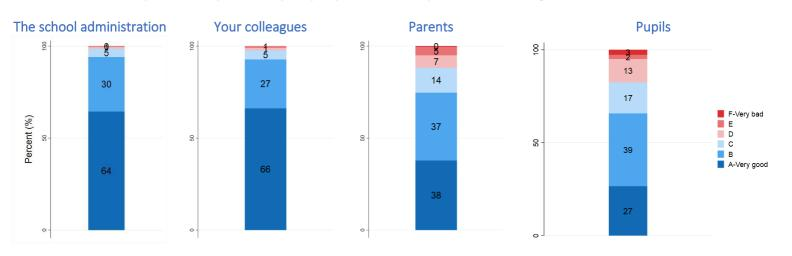
#### **Evaluation of salary**

Source: International Health/Well-Being Barometer of Education Personnel, RES/FESP-MGEN, 2021. Teacher field: The Gambia.

# II.2. School climate and social relationship at work



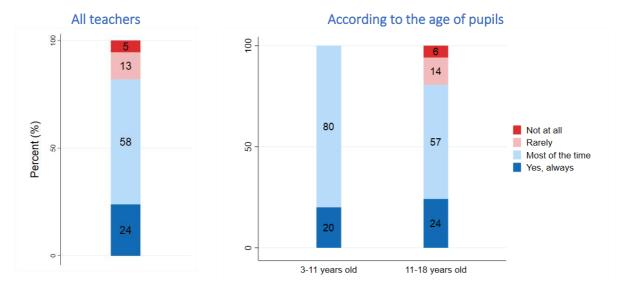
### School climate



### How do you currently rate the quality of your relationship with the following actors?

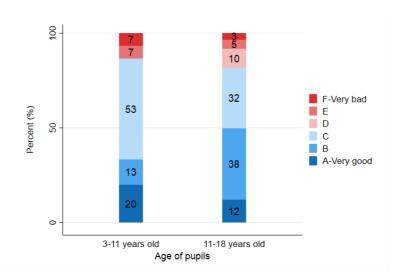
Source: International Health/Well-Being Barometer of Education Personnel, RES/FESP-MGEN, 2021. Teacher field: The Gambia.

### II.3. Violence and security at work



#### Do you feel safe at your workplace?

#### Level of disciplinary of pupils

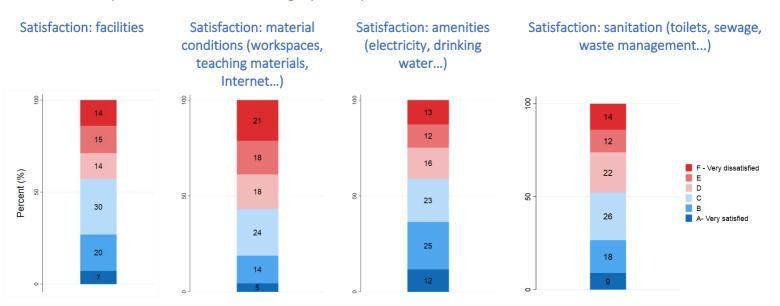


Source: International Health/Well-Being Barometer of Education Personnel, RES/FESP-MGEN, 2021. Teacher field: The Gambia.

### Violence at work

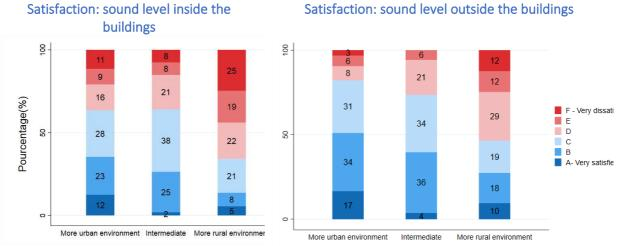


### **II.4. Physical environment**

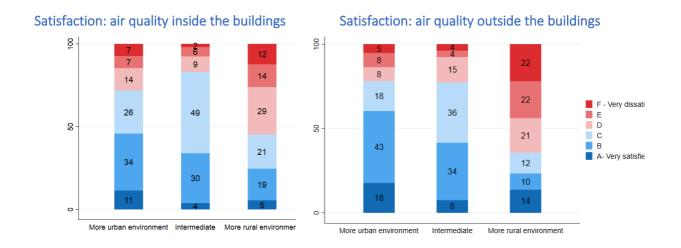


Are you satisfied with the following aspects in your school?

Source: International Health/Well-Being Barometer of Education Personnel, RES/FESP-MGEN, 2021. Teacher field: The Gambia.

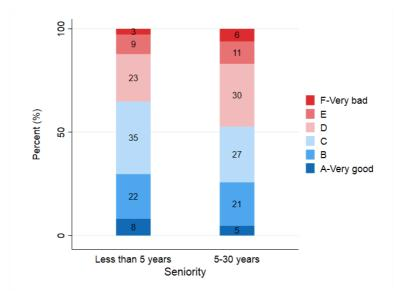


Satisfaction: sound level outside the buildings

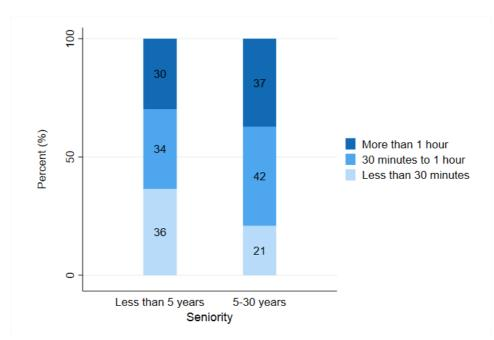


Source: International Health/Well-Being Barometer of Education Personnel, RES/FESP-MGEN, 2021. Teacher field: The Gambia.

# II.5. Work/life interface



### Work-life balance



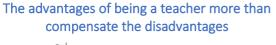
Source: International Health/Well-Being Barometer of Education Personnel, RES/FESP-MGEN, 2021. Teacher field: The Gambia.

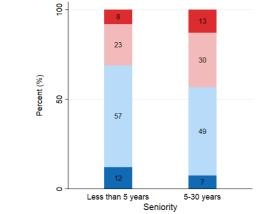
### Usual travel time from home to work

### III. Teachers health and wellness

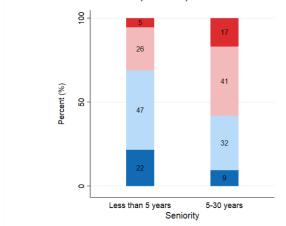
### III.1. Indicators in the work context

To what extent do you agree or disagree with the following statements?



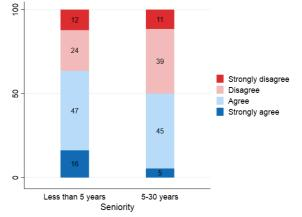


I have the impression that being a teacher is valued by society

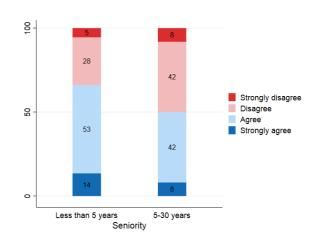


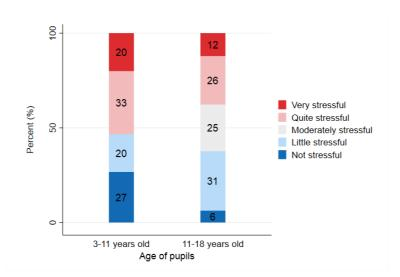
8.....

If I had to do it again, I would choose teaching again



Overall, I am satisfied with my job

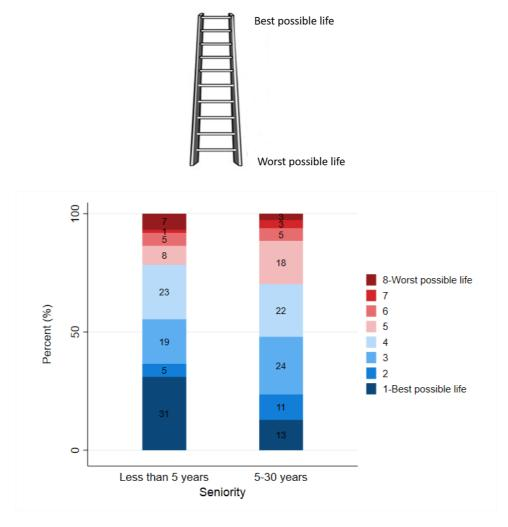


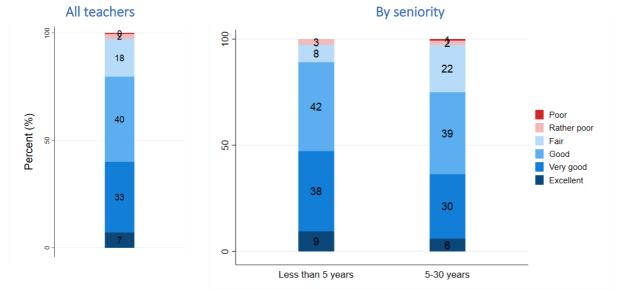


### How stressful has your job been since the start of the school year?

### **III.2. Overall indicators**

Quality of life: where do you currently place yourself on the ladder?

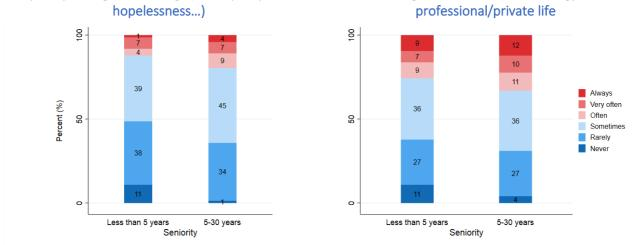




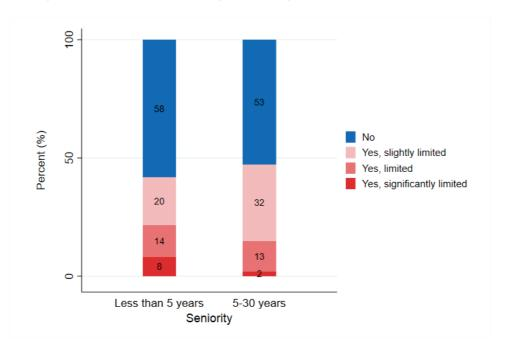
#### How do you rate your health?

Source: International Health/Well-Being Barometer of Education Personnel, RES/FESP-MGEN, 2021. Teacher field: The Gambia.

#### Frequency of negative feelings (anxiety, depression,

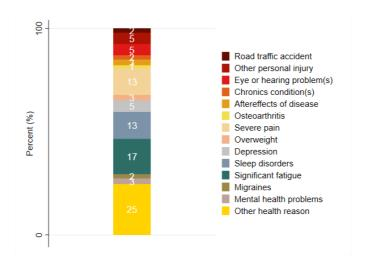


Feeling of imbalance (time/energy) in



#### Limitation in daily activities because of health problem (6 past months)

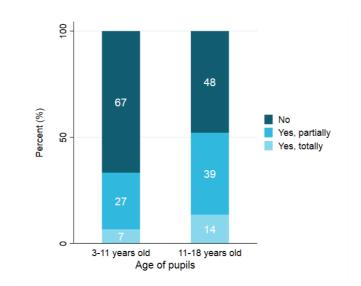
Source: International Health/Well-Being Barometer of Education Personnel, RES/FESP-MGEN, 2021. Teacher field: The Gambia.



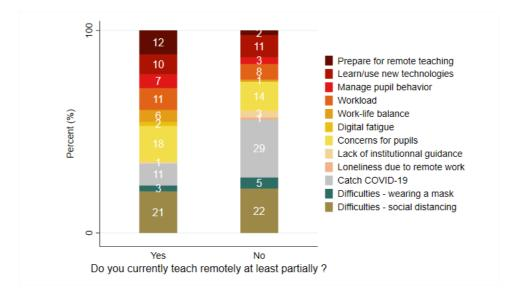
#### If yes, for what reason(s)?

### IV. COVID-19 pandemic experienced by teachers

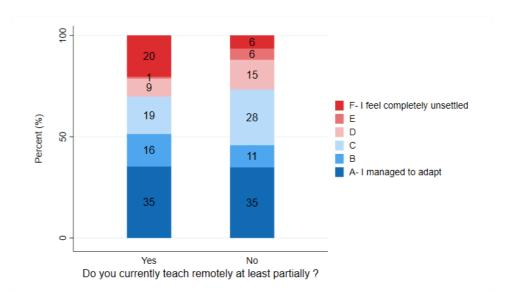
#### Do you currently teach remotely?



Source: International Health/Well-Being Barometer of Education Personnel, RES/FESP-MGEN, 2021. Teacher field: The Gambia.



#### Major concern at work in this time of pandemic

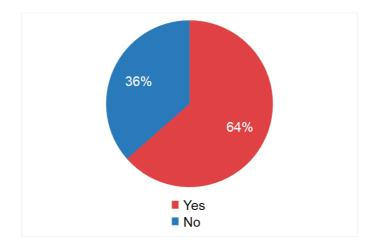


### How do you feel today regarding the Covid-19 crisis?

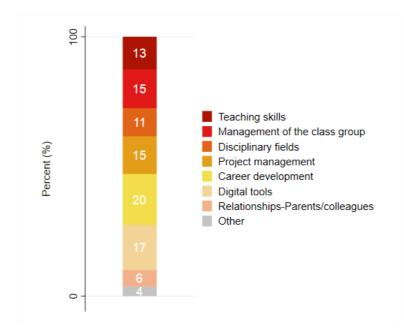
### V. Needs identified by education personnel

### V.1. Training needs

Do you perform tasks for which you need more training?



Source: International Health/Well-Being Barometer of Education Personnel, RES/FESP-MGEN, 2021. Teacher field: The Gambia.



#### For which tasks do you need more training?

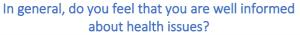
### V.2. Support for teachers

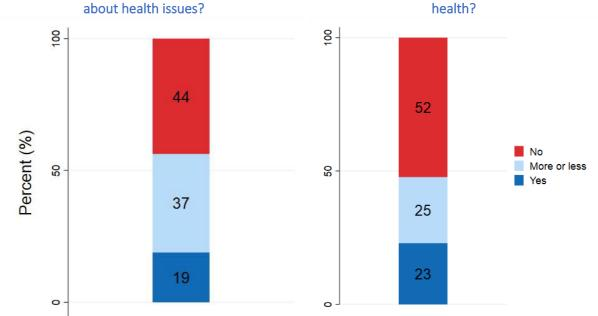
If needed, in your school do you get support from the following actors?



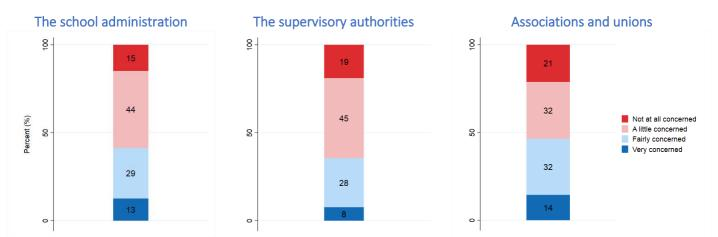
Source: International Health/Well-Being Barometer of Education Personnel, RES/FESP-MGEN, 2021. Teacher field: The Gambia.

### V.3. Health related information





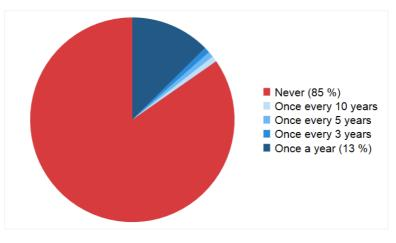
Do you know your rights regarding occupational



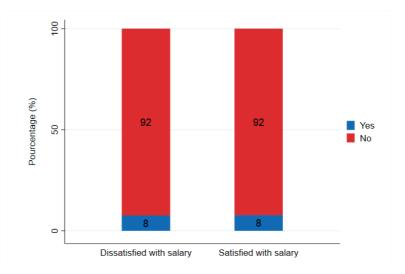
#### To what extent are these actors concerned about staff health and well-being?

Source: International Health/Well-Being Barometer of Education Personnel, RES/FESP-MGEN, 2021. Teacher field: The Gambia.

### Frequency of appointments with the occupational medicine

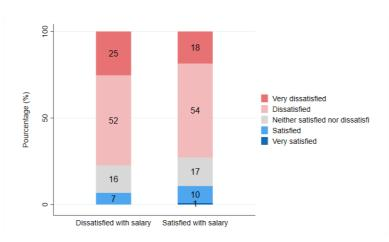


### V.4. Social protection

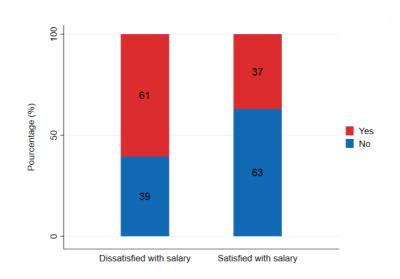


Do you have access to training and/or prevention resources on health/well-being?

Source: International Health/Well-Being Barometer of Education Personnel, RES/FESP-MGEN, 2021. Teacher field: The Gambia.



#### Are you satisfied with your access to healthcare in your country?



### In the past year, did you forgo some healthcare because of financial problems?

# Appendix

	Ν	%
Age of pupils		
3-5 years old	2	1%
6-11 years old	13	6%
11-15 years old	82	37%
16-18 years old	125	56%
Quality of life: where do you currently place yourself on the ladder?		
1-Best possible life	42	19%
2	20	9%
3	50	23%
4	50	23%
5	33	15%
6	12	5%
7	6	3%
8-Worst possible life	9	4%
How do you rate your health?		
Excellent	16	7%
Very good	73	33%
Good	88	40%
Fair	39	18%
Rather poor	5	2%
Poor	1	0%
Limitation in daily activities because of health problem (6 past months)		
Yes, significantly limited	9	4%
Yes, limited	29	13%
Yes, slightly limited	63	28%
No	121	55%
Frequency of negative feelings (anxiety, depression, hopelessness)		
Never	10	5%
Rarely	79	36%
Sometimes	95	43%
Often	16	7%
Very often	15	7%
Always	7	3%
Feeling of imbalance (time/energy) in professional/private life		
Never	14	6%
	14 60	6% 27%
Rarely		
Sometimes Often	80 22	36%
	23	10% 9%
Very often Always	20 25	9% 11%
Always	25	1170

Satisfaction with sleep

Very dissatisfied	4	2%
Dissatisfied	56	25%
Neither satisfied nor dissatisfied	45	
Satisfied		48%
Very satisfied	10	5%
Major concern at work in this time of pandemic		
Preparing for remote teaching	14	7%
Learn/use new technologies	20	10%
Workload	18	9%
Concerns for pupils	31	
Catch COVID-19	37	
Issues-health measures in class	41	
Other	32	17%
The advantages of being a teacher more than compensate the disadvantages	25	110/
Strongly disagree	25	11%
Disagree	62	28%
Agree	115	
Strongly agree	20	9%
If I had to do it again, I would choose teaching again		
Strongly disagree	26	12%
Disagree	75	34%
Agree	101	45%
Strongly agree	20	9%
I have the impression that being a teacher is valued by society		
Strongly disagree	29	13%
Disagree	80	36%
Agree	83	37%
Strongly agree	30	14%
Overall, I am satisfied with my job	4.6	70/
Strongly disagree	16	7%
Disagree	83	
Agree	101 22	
Strongly agree	22	10%
How stressful has your job been since the start of the school year?		
Very stressful	28	13%
Quite stressful	58	26%
Moderately stressful	51	23%
Little stressful	68	
Not stressful	17	8%
Do you perform tasks for which you need more training?		
Yes	141	64%
No	81	36%
	-	

Evaluation of the possibilities of training		
A-Very good	35	16%
В	76	34%
C	58	26%
D	27	12%
E	18	8%
F-Very bad	8	4%
Evaluation of the possibilities of promotion		
A-Very good	20	9%
В	54	24%
C	45	20%
D	41	18%
E	28	13%
F-Very bad	34	15%
Evolution of colony		
Evaluation of salary	12	<b>F</b> 0/
A-Very good	12	5%
В	31	14%
C	60	27%
D	50	23%
E	28	13%
F-Very bad	41	18%
Work-life balance		
A-Very good	13	6%
B	47	21%
C	47 66	30%
D	62	28%
E	23	28% 10%
F-Very bad	23 11	5%
	11	J70
Do you currently teach remotely?		
Yes, totally	29	13%
Yes, partially	84	38%
No	109	49%
Satisfaction with commuting		
A- Very satisfied	15	7%
В	30	14%
C	65	29%
D	36	16%
E	31	14%
F - Very dissatisfied	45	20%
Usual travel time from home to work		
Less than 30 minutes	58	26%
30 minutes to 1 hour	87	39%
More than 1 hour	77	35%

Average number of pupils in classes taught		
Less than 10	2	1%
10-19	18	8%
20-29	54	24%
30 or more	148	67%
Do you feel safe at your workplace?		
Yes, always	53	24%
Most of the time	129	58%
Rarely	28	13%
Not at all	12	5%
Satisfaction : facilities		
A- Very satisfied	16	7%
B	44	20%
C	67	30%
D	31	14%
E	33	15%
– F - Very dissatisfied	31	14%
Satisfaction: material conditions (workspaces, teaching materials, Internet)		
A- Very satisfied	10	5%
В	32	14%
C	54	24%
D	40	18%
E	39	18%
F - Very dissatisfied	47	21%
Satisfaction: amenities (electricity, drinking water)		
A- Very satisfied	26	12%
В	55	25%
C	50	23%
D	36	16%
E	27	12%
F - Very dissatisfied	28	13%
Satisfaction: sanitation (toilets, sewage, waste management) A- Very satisfied	20	9%
B	20 39	9 <i>%</i> 18%
C	57	26%
D	48	22%
E	27	12%
F - Very dissatisfied	31	14%
	01	1,10
Satisfaction: sound level inside the buildings		
A- Very satisfied	17	8%
В	41	18%
C	62	28%
D	42	19%
E	27	12%

F - Very dissatisfied	33	15%
Satisfaction: sound level outside the buildings		
A- Very satisfied	25	11%
B	65	29%
C	62	28%
D	40	18%
E	18	8%
F - Very dissatisfied	12	5%
	12	570
Satisfaction: air quality inside the buildings		
A- Very satisfied	17	8%
B	63	28%
C	66	30%
D	39	18%
E	20	9%
F - Very dissatisfied	17	8%
Satisfaction: air quality outside the buildings		
A- Very satisfied	31	14%
B	66	30%
С	45	20%
D	31	14%
E	26	12%
F - Very dissatisfied	23	10%
At work, are you informed in advance about important decisions?		
A - Always	21	9%
В	42	19%
C	67	30%
D	36	16%
E	40	18%
F - Never	16	7%
Is your work recognised / valued by the school administration and/or superiors?		
A - Always	61	27%
В	74	33%
C	47	21%
D	22	10%
E	16	7%
F - Never	2	1%
In your school, do you make important decisions as a team?	27	170/
A - Always	37	17%
B	79	36%
C	56	25%
D	29	13%
E E Never	13	6%
F - Never	8	4%

How much autonomy do you have in your work?		
Zero	5	2%
Little	77	35%
Some	121	55%
A lot	19	9%
School climate		
A-Very good	32	14%
В	80	36%
C	64	29%
D	30	14%
E	9	4%
F-Very bad	7	3%
Quality of the relationship with the school administration		
A-Very good	59	27%
В	87	39%
C	37	17%
D	28	13%
E	5	2%
F-Very bad	6	3%
Quality of the relationship with the colleagues		
A-Very good	147	66%
В	59	27%
C	11	5%
D	3	1%
E	2	1%
Quality of the relationship with parents		
A-Very good	84	38%
В	82	37%
C	30	14%
D	15	7%
E	10	5%
F-Very bad	1	0%
Quality of the relationship with pupils		
A - Very good	143	64%
В	66	30%
C	10	5%
D	2	1%
E	1	0%
Level of disciplinary of pupils		
A-Very good	28	13%
В	80	36%
C	74	33%
D	21	9%
E	11	5%

F-Very bad	8	4%
Have you been the victim of workplace violence in the past 12 months? Yes No	25 197	11% 89%
Perpetrator(s) of the violence = pupil(s) Yes No	17 8	68% 32%
Perpetrator(s) of the violence = member(s) of the school staff Yes No	12 13	48% 52%
Perpetrator(s) of the violence = parent(s) Yes No	9 16	36% 64%
Perpetrator(s) of the violence = person(s) external to the school Yes No	13 12	52% 48%
Perpetrator(s) of the violence = unidentified person(s) Yes No	13 12	52% 48%
At work, have you witnessed violence in the past 12 months? Yes No	60 162	27% 73%
If needed, support from colleagues Yes No	210 12	95% 5%
If needed, support from superiors Yes No	185 37	83% 17%
If needed, support from associations or unions Yes No, no support from the union No, no contact with the union I never needed it	124 28 45 25	56% 13% 20% 11%
In general, do you feel that you are well informed about health issues? Yes More or less No	42 83 97	19% 37% 44%

Do you know your rights regarding occupational health?

Yes	51	
More or less	55	25%
No	116	52%
How concerned is the school administration about the v	vell-being of staff?	
Not at all concerned	33	15%
A little concerned	97	
Fairly concerned	64	
Very concerned	• •	13%
How concerned are the supervisory authorities about the	-	
Not at all concerned		19%
A little concerned	101	
Fairly concerned		28%
Very concerned	17	8%
How concerned are the unions about the well-being of	staff?	
Not at all concerned		21%
A little concerned	72	32%
Fairly concerned	71	32%
Very concerned	32	14%
Do you have a staff health liaison person?		
Yes	24	11%
No	198	89%
Frequency of appointments with the occupational medi	cine	
Once a year		13%
Once every 3 years	20	
Once every 5 years	2	
Once every 10 years	- 2	
Never	188	85%
Do you have access to training and/or prevention resou	rces on health/well-being?	
Yes	17	8%
No	205	92%
If you do you use / have you used them?		
If yes, do you use / have you used them? Yes	14	82%
No	3	82 <i>%</i> 18%
	5	10/0
Are you satisfied with your access to healthcare in your	country?	
Very dissatisfied	49	22%
Dissatisfied	118	53%
Neither satisfied nor dissatisfied	36	16%
Satisfied	18	8%
Very satisfied	1	0%
In the market and have a second second second second		
In the past year, have you had to forgo some healthcare	-	E 00/
Yes	110	50%

Νο	112	50%
How do you feel today regarding the Covid-19 crisis?		
A- I managed to adapt	78	35%
В	30	14%
C	51	23%
D	26	12%
E	7	3%
F- I feel completely unsettled	30	14%
Gender		
Man	152	68%
Woman	70	32%
Age of teachers		
30 years and less	109	49%
31-40 years	68	31%
41-50 years	19	9%
51 years and over	26	12%
Do you live in a couple?		
Yes	142	64%
No	80	36%
Do you live with children?		
Yes	139	63%
No	83	37%
Do you live with relatives, friends, roommates?		
Yes	183	82%
No	39	18%
Seniority		
1 year	16	7%
2 to 4 years	58	26%
5 to 9 years	75	34%
10 to 14 years	34	15%
15 to 19 years 20 to 30 years	21 18	9% 8%
	10	070
Contractual situation	200	000/
Permanent contract / Civil servant status	200	90%
Temporary contract Daily contract	20 2	9% 1%
	Z	⊥/0
Full time / Part time		<b>•••</b>
Full-time	208	94%
Part-time	14	6%

Number of pupils in the school

Less than 100	23	10%
Between 100 and 199	19	9%
Between 200 and 799	89	40%
More than 800	91	41%
School urbanicity		
A - Very urban	61	27%
В	35	16%
C	29	13%
D	24	11%
E	18	8%
F - Very rural	55	25%
Social background of the majority of pupils		
A - Very advantaged	26	12%
В	26	12%
C	73	33%
D	39	18%
E	17	8%
F - Very disadvantaged	41	18%
School sector		
Public	198	89%
Private	24	11%
School type		
General	217	98%
Vocational	5	2%
Do you have a membership in a union?		
Yes	163	73%
No	43	19%
Do not want to answer	16	7%